PRODUCT CARD SOLF13 G+D



BASIC INFORMATION

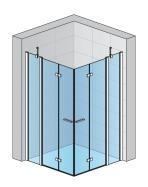
Model range	SOLINO
Model	SOLF13 G+D

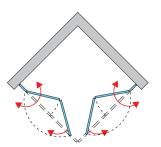
DETAILED INFORMATION

Angular Solutions	SOLF13
Available standard widths	1000, 1200, 1400, 1600 mm
Standard height	2000 mm
Maximum special width	1600 mm
Maximum special height	2000 mm
Available glass finishes	07,87,88
Available frame finishes	06,50




SOLF13 G+D





Available glass finishes



Available frame finishes



RONAL Bathrooms sp. z o.o. makes every effort to provide accurate information, but does not guarantee the correctness and completeness of the information contained in this website and disclaims any liability for direct or indirect costs that will be incurred as a result of using this site. RONAL Bathrooms sp. z o.o. is not responsible for the effects of viruses, computer programs or other electronic signals that expose the website user to any damage. The user downloads all data from this website at his own risk.